

Bellarine Kids Online Lesson

SOWER AND THE SEED

MEDIA

Youtube:

 $https://www.youtube.com/watch?v=IZEO_Ls2ERs$

KJV: Matthew 13

ACTIVITIES


Junior:

Colouring sheets Spot the difference Plant some seeds-

Senior:

Attached activity





Teach Kids How to Plant Seeds 12/9/20, 7:58 pm



KITCHEN CLASSROOM ABOUT BUZZ Q LOGIN

№ 0 ITEMS - \$0.00

TEACH KIDS HOW TO PLANT SEEDS

Teach Kids How to Plant Seeds 12/9/20, 7:58 pm



There's something especially magical about planting a seed and seeing that first green shoot pop up out the soil. No wonder Jack couldn't resist the promise of those beans! Planting seeds at home with your kids not only introduces important science concepts about germination and photosynthesis: The activity also gives your children an opportunity to practice important life skills, including responsibility and consistency. Even better, taking care of plants is something that kids of all can age can do! Let's get started with this advice from kidsgardening.org:

What you'll need:

- Small containers about 2- to 3-inches deep (egg cartons, yogurt cups, plastic pots, etc)
- Lightweight soil-less potting mix
- Seeds (sunflowers, zinnias, cosmos, radishes, lettuces, and dill all grow quickly)

Teach Kids How to Plant Seeds 12/9/20, 7:58 pm

- Spray bottle
- Craft sticks
- Plastic wrap

What to do:


1. Make sure your containers are clean and dry. Poke a hole in the bottom for drainage (this is an adult job, obviously!).

- 2. Moisten the potting mix. If you squeeze a clump and water comes out, add more mix. It should be damp but not soaked. Be sure to avoid using outdoor garden soil to start your seeds. The soil-less mix is sterilized (so there's less chance of germs hurting the baby plants) and it provides good drainage.
- 3. Fill up your containers, leaving about half an inch or so at the top. Gently tap the container to settle the mix; don't compress it.
- 4. Read the seed packet to determine how deep to plant them. For a small pot, kids can plant five seeds: one at the top, bottom, left, right and middle.
- 5. Mist the top with a spray bottle (this will keep the seeds moist without drowning them). Write the name of the seed on the craft stick, place it in the soil, then lightly cover the top of the pot with plastic. This will help keep them from drying out and keep them warm.
- 6. Place them in a warm, sunny spot, then let the magic happen! Encourage your child to check and mist the soil regularly so it doesn't dry out.
- 7. Remove the plastic once the seedlings emerge, and rotate the pot every couple of days so they don't bend toward the light. To water now, place them in a tray and water them from the bottom. This will help the plant grow stronger roots.
- 8. Once the seedlings have two or three leaves and have grown a few inches tall, transplant them to bigger containers.

For more planting fun, learn how to <u>regrow plants from veggie scraps</u>! Kids can also track their plant's growth with our <u>printable plant journal</u> pages.

Good Growing Conditions

These two pictures look the same, but there are five differences in the second picture. Circle the differences you find.



When seeds fall on rocky ground, they can't grow roots. Seeds that try to grow where there are weeds get choked out by the weeds. But seeds planted on good soil grow good plants.



DA BIS ON SE

Luke 8:4-18 (Matthew 13:1-12 & Mark 4:1-25)



Calvary Curriculum, com

CalvaryCurriculum.com's CHILDREN'S CURRICULUM - NTO36



Copyright © 2012 CalvaryCurriculum.com. All rights reserved.

You may not, under any circumstances, sell, distribute, or commercially exploit the content or receive financial gain from these resources. Nor may you host it on any other website, transmit it, or store it on any type of electronic retrieval system without the prior written permission of CalvaryCurriculum.com.

This curriculum may be printed/photocopied as many times as needed, for you or your classroom/church, as long as you adhere to the above paragraph.

The first edition of the "Calvary Chapel Children's Bible Study Support Curriculum" was created by: Larry Enterline & Jeff Morris, who are the copyright holders.

Scripture taken from the New King James Version®. Copyright © 1982 by Thomas Nelson, Inc. Used by permission. All rights reserved.

> All Illustrations Copyright © 2012 by Sergio Cariello All rights reserved.

Created by: Larry Enterline Layout & Design by: Matt Enterline

Copyright © 2012 Sergio Cariello & CalvaryCurriculum.com



MEMORY VERSE

"Therefore take heed how you hear. For whoever has, to him more will be given; and whoever does not have, even what he seems to have will be taken from him." Luke 4:18

Circle the Correct Words:

- 1 "And when a **(SMALL, GREAT)** multitude had gathered, and they had come to Him from every city, He spoke by a **(PARABLE, PLAY)**." Luke 8:4
- 2 "A **(SOWER, LAWYER)** went out to sow his seed. And as he sowed, some fell by the wayside; and it was trampled down, and the **(BIRDS, DOGS)** of the air devoured it." Luke 8:5
- "Some fell on (SAND, ROCK); and as soon as it sprang up, it withered away because it lacked moisture. And some fell among thorns, and the thorns sprang up with it and choked it. But others fell on (GOOD, DECENT) ground, sprang up, and yielded a crop a (TWENTYFOLD, HUNDEREDFOLD)." When He had said these things He cried, 'He who has ears to hear, let him hear!'" Luke 8:6-8

TRUE OR FALSE:

4 (Then His disciples said to Him, 'We have understood what you have spoken?' Luke 8:9



CHECK the correct answer(s):

5 ("Now the parable is this: The seed is the"	Luke 8:11
-----	--	-----------

- □ "...word of God."
- ...word of men.

Circle the Correct Words:

- 6 "But the ones that fell on the (GOOD, BAD) ground are those who, having heard the word with a noble and good (MIND, HEART), keep it and bear fruit with patience."

 Luke 8:15
- 7 "For (NOTHING, EVERYTHING) is secret that will not be revealed, nor anything hidden that will not be known and come to light." Luke 8:17

TRUE OR FALSE:

8 "Therefore take heed how you hear. For whoever has, to him more will be given; and whoever does not have, even what he seems to have will be taken from him." Luke 8:18





MEMORY VERSE

"Therefore take heed how you hear. For whoever has, to him more will be given; and whoever does not have, even what he seems to have will be taken from him." Luke 4:18

Fill in the Blanks:


	III III E CATALOGO
1	"And when a multitude had gathered, and they had come to Him from every city, He spoke by a" Luke 8:4
2	"A went out to sow his seed. And as he sowed, some fell by the wayside; and it was trampled down, and the of the air devoured it." Luke 8:5
3	"Some fell on; and as soon as it sprang up, it withered away because it lacked moisture. And some fell among thorns, and the thorns sprang up with it and choked it. But others fell on ground, sprang up, and yielded a crop a" When He had said these things He cried, 'He who has ears to hear, let him hear!" Luke 8:6-8
	TRUE OR FALSE:
4	Then His disciples said to Him, 'We have understood what you have spoken?' Luke 8:9
	CHECK the correct answer(s):
5	"Now the parable is this:The seed is the" Luke 8:11 "word of God." "word of men.
	Fill in the Banks:
6	"But the ones that fell on the ground are those who, having heard the word with a noble and good, keep it and bear fruit with patience." Luke 8:15
7	"For is secret that will not be revealed, nor anything hidden that will not be known and come to light." Luke 8:17
	TRUE OR FALSE:
8	"Therefore take heed how you hear. For whoever has, to him more will be given; and whoever does not have, even what he seems to have will be taken from him." Luke 8:18



KEY WORDS FROM BIBLE STUDY

Parable Sower Seed Wayside Rock Thorns Good Ground Hundredfold Word of God Light Bear Fruit Take Heed

FIND THE <u>MEMORY VERSE</u> (BELOW) & THE <u>KEY WORDS</u> (ABOVE) IN THE <u>WORD SEARCH</u>



MEMORY VERSE


"Therefore take heed how you hear. For whoever has, to him more will be given; and whoever does not have, even what he seems to have will be taken from him." Luke 4:18



KEY WORDS FROM BIBLE STUDY

Parable Sower Seed Wayside Rock Thorns Good Ground Hundredfold Word of God Light Bear Fruit Take Heed

FIND THE **MEMORY VERSE** (BELOW) & THE **KEY WORDS** (ABOVE) IN THE **WORD SEARCH**



MEMORY VERSE

"Therefore take heed how you hear. For whoever has, to him more will be given; and whoever does not have, even what he seems to have will be taken from him." Luke 4:18